

Magellan Infrastructure Fund

ARSN: 126 367 226

Key Facts

| Portfolio Manager | Gerald Stack |
|--|---|
| Structure | Global Listed Infrastructure Fund, \$AUD Hedged |
| Inception Date | 1 July 2007 |
| Management & Administration Fee ¹ | 1.05% |
| Buy/Sell Spread ¹ | 0.15%/0.15% |
| Fund Size | AUD \$651.4 million |
| Performance Fee ¹ | 10.0% of the excess return of the Units of the Fund above the higher of the Index Relative hurdle (UBS Developed Infrastructure and Utilities Net Total Return Index (hedged to AUD)) and the Absolute Return Hurdle (the yield of 10-year Australian Government Bonds). Additionally, the Performance Fees are subject to a high water mark. |

¹All fees are exclusive of the net effect of GST

AUD Performance²

| | Fund (%) | Index (%) ³ | Excess (%) |
|--------------------------|----------|------------------------|------------|
| 1 Month | 2.3 | 3.1 | -0.8 |
| 3 Months | 2.5 | 4.0 | -1.5 |
| 6 Months | 8.3 | 10.9 | -2.6 |
| 1 Year | 23.5 | 25.4 | -1.9 |
| 2 Years (% p.a.) | 19.0 | 19.6 | -0.6 |
| 3 Years (% p.a.) | 17.7 | 16.6 | 1.1 |
| 5 Years (% p.a.) | 17.4 | 12.4 | 5.0 |
| 7 Years (% p.a.) | 6.9 | 5.4 | 1.5 |
| Since Inception (% p.a.) | 7.0 | 4.9 | 2.1 |

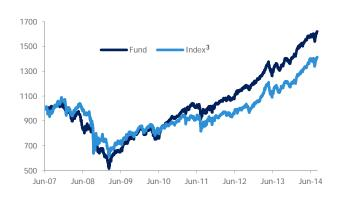
Top 10 Holdings

| In alphabetical order | |
|----------------------------|-------------------------------|
| Atlantia | Toll Roads |
| Auckland Airport | Airports |
| Crown Castle International | Communications |
| Enbridge | Energy Infrastructure |
| Fraport | Airports |
| National Grid | Transmission and Distribution |
| SES | Communications |
| Sydney Airport | Airports |
| Transurban Group | Toll Roads |
| Zurich Airport | Airports |

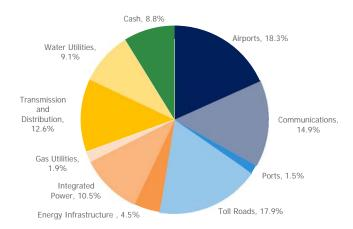
Regional Breakdown

| | % of Fund |
|------------------|-----------|
| North America | 30.4 |
| Europe Ex-UK | 25.5 |
| United Kingdom | 11.6 |
| Developed Asia | 0.1 |
| Emerging Markets | 3.7 |
| Australia | 15.7 |
| New Zealand | 4.0 |
| Other | 0.2 |
| Cash | 8.8 |
| Total | 100 |

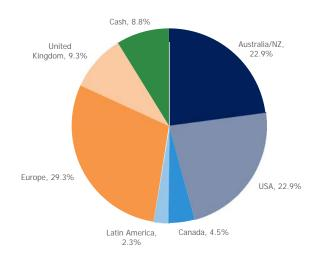
Performance Chart growth of AUD \$1,000²



Industry Breakdown



Country Exposure by Domicile of Listing⁴



²Calculations are based on exit price with distributions reinvested, after ongoing fees and expenses but excluding individual tax, member fees and entry fees (if applicable) Fund Inception. 1 July 2007.

³UBS Developed Infrastructure and Utilities Net Total Return Index (hedged to AUD)
⁴The exposures are by domicile of listing. It is the Funds intention to substantially hedge the capital
component of the foreign currency exposure of the Fund arising from investments in overseas markets back
to Australian Dollars.

Important Information: Units in the Magellan Infrastructure Fund (Fund) are issued by Magellan Asset Management Limited (ABN 31 120 593 946, AFS Licence No 304 301). Past performance is not necessarily indicative of future results and no person guarantees the future performance of the Fund, the amount or timing of any return from it, or that it will achieve its investment objective. This material has been provided for general information purposes and must not be construed as investment advice. This material has been prepared without taking into account the investment objectives, financial situation or particular needs of any particular person. Investors should consider obtaining professional investment advice tailored to their specific circumstances and should read the relevant Product Disclosure Statement (PDS) prior to making any investment decisions. The PDS is available at www.magellangroup.com.au or can be obtained by calling 02 8114 1888.