Magellan Infrastructure Fund (Unhedged)



Fund Update: 31 January 2014

Key Facts

Portfolio Manager Gerald Stack

Structure

Infrastructure Fund, Unhedged

Inception date 1 July 2013 Unhedged

Management and Administration Fee ¹

1.05% p.a.

Buy/Sell Spread¹ 0.15%/0.15%

Fund Size AUD \$34.9 million

Performance Fee¹

10.0% of the excess return of the Units of the Fund above the higher of the Index Relative hurdle (UBS Developed Infrastructure and Utilities Net Total Return Index (AUD) and the Absolute Return Hurdle (the yield of 10-year Australian Government Bonds). Additionally, the Performance Fees are subject to a high water mark.

¹All fees are exclusive of the net effect of GST

Performance²

	Fund %	Index %³	Excess Return %
1 Month	2.5	2.2	0.3
3 Months	8.3	7.6	0.7
6 Months	9.2	6.6	2.6
Since Inception	16.2	13.0	3.2

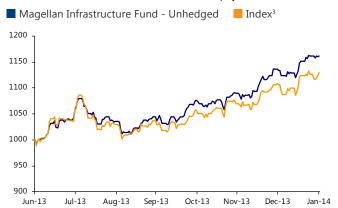
Top 10 Holdings

in Alphabetical Order	
Atlantia	Toll Roads
Auckland Airport	Airports
Enbridge	Energy Infrastructure
Fraport	Airports
National Grid	Transmission and Distribution
SES	Communications
Spark Infrastructure	Transmission and Distribution
Sydney Airport	Airports
Transurban Group	Toll Roads
Zurich Airport	Airports

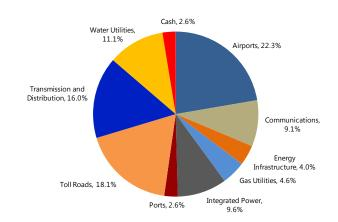
Regional Breakdown⁴

	% of Fund
North America	26.0
Europe ex-UK	33.0
United Kingdom	13.7
Developed Asia	0.1
Emerging Markets	4.1
Australia	15.3
New Zealand	5.0
Other	0.2
Cash	2.6
Total	100

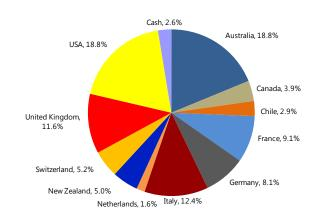
Performance Chart Growth of AUD \$1,000²



Industry Breakdown



Country Exposure by domicile of listing



²Calculations are based on exit price with distributions reinvested, after ongoing fees and expenses but excluding individual tax, member fees and entry fees (if applicable). Fund Inception 1 July 2013.

³UBS Developed Infrastructure and Utilities Net Total Return Index (AUD).

⁴Calculated on a domicile of asset basis

www.magellangroup.com.au



