

Magellan Infrastructure Fund (Unhedged)

ARSN: 164 285 830

Fund Facts

i ona i acts	
Portfolio Manager	Gerald Stack
Structure	Global Listed Infrastructure Fund, A\$ Unhedged
Inception Date	1 July 2013
Management Fee ¹	1.05% per annum
Buy/Sell Spread ¹	0.15%/0.15%
Fund Size	AUD \$1,170.9 million
Distribution Frequency	Semi-annually
Performance Fee ¹	10.0% of the excess return of the units of the Fund above the higher of the Index Relative Hurdle (S&P Global Infrastructure Net Total Return Index (A\$)) and the Absolute Return Hurdle (the yield of 10-year Australian Government Bonds). Additionally, the Performance Fees are subject to a high water mark.

¹All fees are inclusive of the net effect of GST.

Fund Features

- Benchmark-unaware exposure to global listed infrastructure
- Conservative definition of core infrastructure
- Relatively concentrated portfolio of typically 20 to 40 investments
- Typical cash exposure between 0% 20%
- \$10,000 minimum investment amount.

3 Year Rolling Returns (measured monthly)^*

Against Global Infrastructure Benchmark	1 Year	3 Years	5 Years	Since Inception
No of observations	12	36	60	73
Average excess return (% p.a.)	-0.5	1.9	2.1	2.3
Outperformance consistency	25%	75%	80%	84%

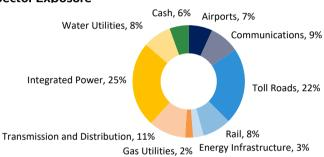
Fund Performance[^]

	Fund (%)	Index (%)+	Excess (%)
1 Month	-2.0	-3.8	1.8
3 Months	0.7	0.8	-0.1
1 Year	10.7	14.4	-3.7
3 Years (p.a.)	2.0	3.4	-1.4
5 Years (p.a.)	6.9	6.2	0.7
7 Years (p.a.)	8.1	6.5	1.6
Since Inception (p.a.)	10.8	9.3	1.5

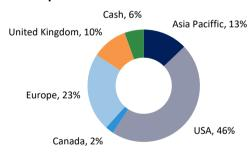
Top 10 Holdings

	Sector#	%
Transurban Group	Toll Roads	8.0
Vinci SA	Toll Roads	6.1
Dominion Energy Inc	Integrated Power	5.1
United Utilities Group Plc	Water Utilities	4.5
Sempra Energy	Integrated Power	4.5
American Tower Corporation	Communications	4.4
Crown Castle International	Communications	4.1
Atlantia SpA	Toll Roads	4.1
Atlas Arteria	Toll Roads	3.8
Eversource Energy	Transmission and Distribution	3.8
	TOTAL:	48.4

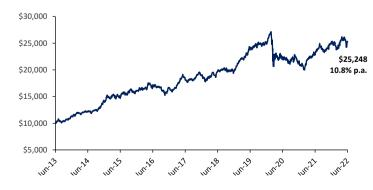
Sector Exposure#



Geographical Exposure#



Performance Chart growth of AUD \$10,000[^]



Calculations are based on exit price with distributions reinvested, after ongoing fees and expenses but excluding individual tax, member fees and entry fees (if applicable). Fund Inception 1 July 2013.

^{* 3-}year returns are calculated and rolled monthly in AUD, with the outperformance consistency indicating the percentage of positive excess returns since inception.

* S&P Global Infrastructure Net Total Return Index (A\$) spliced with UBS Developed Infrastructure and Utilities Net Total Return Index (A\$) prior to 1 January 2015. Note: as the UBS Developed Infrastructure and Utilities Net Total Return Index (A\$) ceased to be published from 31 May 2015, it was replaced by Magellan on 1 January 2015 with the S&P Global Infrastructure Net Total Return Index (A\$).

Sectors are internally defined. Geographical exposures are by domicile of listing. Exposures may not sum to 100% due to rounding.

Fund Commentary

The portfolio recorded a positive return in the June quarter. Stocks that contributed the most included the investments in Atlantia of Italy and Atlas Arteria and Transurban of Australia. Atlantia surged after the Benetton family, the largest shareholder in the motorway and airport infrastructure company with a 33% stake, announced a takeover of 23 euros a share to take the company private. Atlas Arteria, which operates four toll roads across France, Germany and the US, rose after Australian-based IFM Investors took a stake in the company and commenced discussions over a potential take-private transaction. Transurban rose as traffic numbers recovered to pre-pandemic levels and the tollway operator likewise benefited from the inflation protection tollways offer investors.

The stocks that detracted the most were the investments in Aena of Spain and Norfolk Southern and CSX, two railroad companies from the US. Aena slid after the world's largest airport operator, despite a strong traffic recovery, reported disappointing earnings for the first quarter on the back of higher energy prices. Norfolk Southern and CSX slid on rising talk that tighter monetary policy could send the US economy into a recession, which would hurt railroad volumes, even though railroaders overall reported encouraging results for the first quarter. Norfolk Southern, for instance, posted operating revenue of US\$2.9 billion, an increase of 12%.

Stock contributors/detractors are based in local currency terms.

Stock Story: Atlantia



During 2021, Italian infrastructure group Atlantia agreed to sell its 88% stake in tollway-operator Autostrade per l'Italia for an estimated 8 billion euros. This asset was previously considered the key asset within Atlantia's business.

This sale followed a period in which the company had found itself facing off against the Italian government due to a tragic event. In 2018, the Morandi Bridge in Genoa collapsed, killing 43 people. The bridge was managed by Autostrade under its concession agreement. Conflict with the government escalated quickly, and Rome threatened to revoke Autostrade's concession. While we considered that Atlantia at its core was a stable, quality infrastructure operation, the risks during this period created so much uncertainty we no longer considered the company a conservative and reliable infrastructure investment.

The sale of Autostrade, however, meant the quality of Atlantia's remaining assets became the focus. Furthermore, the company would now be receiving significant proceeds from the sale allowing management to undertake targeted investment opportunities and a buyback to return capital to shareholders.

Post the sale of Autostrade, the key assets for Atlantia include toll roads, airports and adjacent mobility businesses. The Abertis Group, an important operator in global toll road markets, is jointly owned by Atlantia and Spanish construction company ACS. This group controls a diversified portfolio of motorway concessions that make Atlantia responsible for the development, maintenance and operation of about 7,800 kilometres of tollways across four continents, operating in countries such as Brazil, Chile, France, India, Italy, Mexico, Spain and the US. Atlantia also holds a portfolio of toll road assets separate from its operations in Abertis, providing it with additional exposure to the long-term growth characteristics of these assets.

Another important asset for the Atlantia group is Aeroporti di Roma, which operates Rome's main airports. This is operated under a long-term agreement extending to 2046 and will provide an attractive long-term exposure to the global aviation market, along with the post-covid recovery in traffic.

Atlantia has also developed adjacent mobility businesses such as Telepass, which operates electronic-tolling and other transport-payment systems such as car parks and restricted traffic zones in Europe. Atlantia in January this year bought Siemens's road traffic unit for 950 million euros. Atlantia took interest because Yunex Traffic, which makes traffic lights and associated software systems, fitted with Atlantia's strategy to expand its technology product offerings. While Magellan does not consider these business to be pure infrastructure, assets such as Telepass have proven to be an attractive opportunity for the business over time.

We weren't the only investors who noted the strength of Atlantia's assets post the Autostrade sale. Private-equity

investors and strategic buyers soon circled. The largest shareholder on the Atlantia register, the Benetton-backed Edizione, in April this year was drawn to make an offer. Edizione teamed with US-based buyout specialist Blackstone Group to make a 19-billion-euro bid for the remaining shares of the company.

While the buy-out offer for Atlantia has not reached a conclusion, the situation demonstrates the widespread appeal of high-quality infrastructure assets that provide long-term, stable and growing cash flow streams to investors.

Sources: Dunn & Bradstreet, Bloomberg and company filings.

Important Information: Units in the fund referred to herein are issued by Magellan Asset Management Limited ABN 31 120 593 946, AFS Licence No. 304 301 ('Magellan'). This material is issued by Magellan and has been prepared for general information purposes only and must not be construed as investment advice or as an investment recommendation. This material does not take into account your investment objectives, financial situation or particular needs. This material does not constitute an offer or inducement to engage in an investment activity nor does it form part of any offer documentation, offer or invitation to purchase, sell or subscribe for interests in any type of investment product or service. You should obtain and consider the relevant Product Disclosure Statement ('PDS') and Target Market Determination ('TMDI') and consider obtaining professional investment advice tailored to your specific circumstances before making a decision about whether to acquire, or to continue to hold, the relevant financial product. A copy of the relevant PDS and TMD relating to the relevant Magellan financial product may be obtained by calling +61 2 9235 4888 or by visiting www.magellangroup.com.au.

Past performance is not necessarily indicative of future results and no person guarantees the future performance of the fund, the amount or timing of any return from it, that asset allocations will be met, that it will be able to implement its investment strategy or that its investment objectives will be achieved. Statements contained in this material that are not historical facts are based on current expectations, estimates, projections, opinions and beliefs of Magellan. Such statements involve known and unknown risks, uncertainties and other factors, and undue reliance should not be placed thereon. This material may contain 'forward-looking statements.' Actual events or results or the actual performance of a Magellan financial product or service may differ materially from those reflected or contemplated in such forward-looking statements. This material may include data, research and other information from third party sources. Magellan makes no guarantee that such information is accurate, complete or timely and does not provide any warranties regarding results obtained from its use. No representation or warranty is made with respect to the accuracy or completeness of any of the information contained in this material. Magellan will not be responsible or liable for any losses arising from your use or reliance upon any part of the information contained in this material.

Further information regarding any benchmark referred to herein can be found at www.magellangroup.com.au. Any third-party trademarks contained herein are used for information purposes only and are the property of their respective owners. Magellan claims no ownership in, nor any affiliation with, such trademarks. This material and the information contained within it may not be reproduced, or disclosed, in whole or in part, without the prior written consent of Magellan.

MIFU44742