# Magellan Infrastructure Fund (Unhedged)

# ARSN: 164 285 830

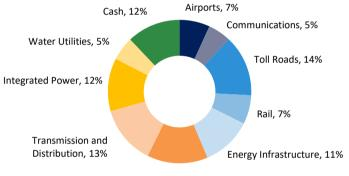
#### **Fund Facts**

Portfolio Manager	Gerald Stack		
Structure	Global Listed Infrastructure Fund (Unhedged)		
Inception Date	1 July 2013		
Management Fee <sup>1</sup>	1.05% per annum		
Buy/Sell Spread <sup>1</sup>	0.15%/0.15%		
Fund Size	AUD \$1,047.5 million		
Distribution Frequency	Six Monthly		
Performance Fee <sup>1</sup>	10.0% of the excess return of the units of the Fund above the higher of the Index Relative Hurdle (S&P Global Infrastructure Index A\$ Unhedged Net Total Return) and the Absolute Return Hurdle (the yield of 10-year Australian Government Bonds). Additionally, the Performance Fees are subject to a high water mark.		

#### **Top 10 Holdings**

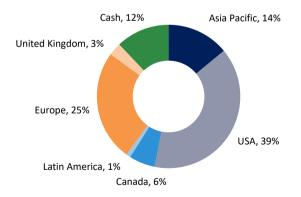
In alphabetical order	Sector#
	Sector
American Water Works Co Inc	Water Utilities
Atmos Energy Corp	Gas Utilities
Crown Castle International	Communications
Enbridge Inc	Energy Infrastructure
Eversource Energy	Integrated Power
Red Electrica De Espana SA	Transmission and Distribution
Sempra Energy	Gas Utilities
Transurban Group	Toll Roads
Vopak NV	Energy Infrastructure
Xcel Energy Inc	Integrated Power

## Sector Exposure#



Gas Utilities, 14%

# Geographical Exposure#



\* Sectors are internally defined. Geographical exposures are by domicile of listing. Exposures may not sum to 100% due to rounding.
\* Calculations are based on exit price with distributions reinvested, after ongoing fees and expenses but

Calculations are based on exit price with distributions reinvested, after ongoing rees and expenses but excluding individual tax, member fees and entry fees (if applicable). Fund Inception 1 July 2013. \*\* S&P Global Infrastructure Index A\$ Unhedged Net Total Return spliced with UBS Developed Infrastructure and Utilities Net Total Return Index (AUD). Note: as the UBS Developed Infrastructure and Utilities Net Total Return Index (AUD) ceased to be published from 31 May 2015, it was replaced by Magellan on 1 January 2015 with the S&P Global Infrastructure Index A\$ Unhedged Net Total Return.

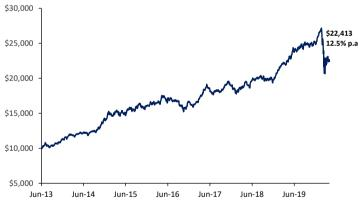
Important Information: Units in the fund(s) referred to herein are issued by Magellan Asset Management Limited (ABN 31 120 593 946, AFS Licence No 304 301). Past performance is not necessarily indicative of future results and no person guarantees the future performance of the fund(s), the amount or timing of any return from the fund(s), or that the investment objectives of the fund(s) will be achieved. This material has been provided for general information purposes and must not be construed as investment advice. It does not take into account the investment objectives, financial situation or particular needs of any particular person. Investors should consider obtaining professional investment advice tailored to their specific circumstances and should read the relevant Product Disclosure Statement (PDS) applicable to the fund(s) prior to making any investment decisions. The PDS for the fund(s) is available at www.magellangroup.com.au or can be obtained by calling 02 9235 4888. Any trademarks, logos, and service marks contained herein may be the registered and unregistered trademarks of their respective owners. Nothing contained herein should be construed as granting by without the prior written consent of Magellan Asset Management Limited. MIFU43951

#### <sup>1</sup>All fees are inclusive of the net effect of GST

## **Fund Features**

- Benchmark-unaware exposure to global listed infrastructure
- Conservative definition of core infrastructure
- Relatively concentrated portfolio of typically 20 to 40 investments
- Typical cash exposure between 0% 20%
- \$10,000 minimum investment amount.

# Performance Chart growth of AUD \$10,000\*



# Fund Performance\*

	Fund (%)	Index (%)**	Excess (%)
1 Month	-0.5	2.3	-2.8
3 Months	-15.4	-22.1	6.7
6 Months	-9.5	-15.9	6.4
1 Year	-0.4	-9.2	8.8
3 Years (% p.a.)	7.8	2.7	5.1
5 Years (% p.a.)	8.3	3.4	4.9
Since Inception (% p.a.)	12.5	8.6	3.9