

Magellan Sustainable Fund (Managed Fund)

ARSN: 645 516 187 **APIR: MGE4669AU** Ticker: MSUF

Fund Features

- A high conviction (20-50 securities), high quality focus, low turnover portfolio
- Designed for capital preservation in adverse markets, whilst delivering attractive absolute risk-adjusted returns through the economic cycle.
- Portfolio construction incorporates detailed macroeconomic analyses to captu opportunities whilst mitigating risks, alongside the application of both fixed a
- · Investors can buy or sell units on Cboe like any other listed security or apply and redeem directly with the Responsible Entity.

Fund Facts

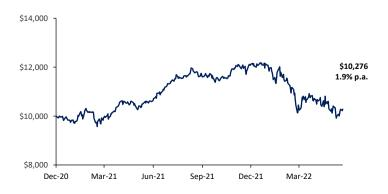
ruiu racis		
Portfolio Manager	Domenico Giuliano	
Structure	Global Equity Fund, A\$ Unhedged	
Inception Date	11 December 2020	
Management Fee ¹	1.35% per annum	
Buy/Sell Spread ^{1,2}	0.07%/0.07%	
Minimum Investment Size ²	AUD\$10,000	
Fund Size / NAV Price	AUD \$8.2 million / \$2.4766 per unit	
Distribution Frequency	Semi-annually	
Performance Fee ¹	10.0% of the excess return of the units of the Fund above the higher of the Index Relative Hurdle (MSCI World Net Total Return Index (AUD)) and the Absolute Return Hurdle (the yield of 10-year Australian Government Bonds). Additionally, the Performance Fees are subject to a high water mark.	
iNAV tickers Bloomberg (MSUF AU Equity) Refinitive (MSUF.CHA) IRESS (MSUF.CXA)	Solactive iNAV MSUFAIV MSUFAUDINAV=SOLA MSUFAUDINAV	ICE INAV MSUFAUIV Index MSUFAUIV.P MSUF-AUINAV.NGIF
Carbon Intensity (CO ₂ t/US\$1m revenue)	Fund: 18	Index+: 143

¹All fees are inclusive of the net effect of GST: ²Only applicable to investors who apply for units directly with th Responsible Entity. 3 As at 31 March 2022. Carbon intensity data available on a guarterly basis. Certain information ©2021 MSCI ESG Research LLC. Reproduced by permission.

Fund Performance*

	Fund (%)	Index (%)+	Excess (%)
1 Month	-2.1	-0.9	-1.2
3 Months	-7.3	-4.6	-2.7
1 Year	-2.7	2.7	-5.4
Since Inception (p.a.)	1.9	9.2	-7.3

Performance Chart growth of AUD \$10,000*



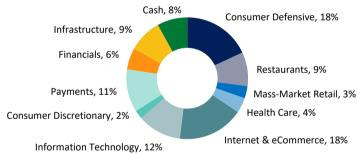
Environmental, Social, Governance and Low Carbon

- •Integrated proprietary ESG risk assessment process and low carbon framework
- •Companies with material exposures to businesses considered detrimental to society or environment are removed from the universe, including exposures to tobacco, alcohol, gambling, adult entertainment and weapons, amongst other exposures as determined from time to time by
- •Companies are reviewed for the materiality of their exposures to environmental, social and governance issues, with assessments incorporated into our perspectives on business risks.
- •We overlay our proprietary Low Carbon framework to deliver a portfolio with much lower carbon risk exposure than world markets.

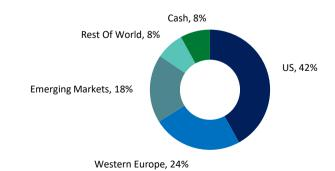
Top 10 Holdings

. op . o o		
In alphabetical order	Sector#	
Alphabet Inc	Internet & eCommerce	
MasterCard Inc	Payments	
Meta Platforms Inc	Internet & eCommerce	
Microsoft Corporation	Information Technology	
Nestle SA	Consumer Defensive	
Novartis AG	Health Care	
Reckitt Benckiser Group	Consumer Defensive	
Unilever PLC	Consumer Defensive	
Visa Inc	Payments	
Yum! Brands Inc	Restaurants	

Sector Exposure by Source of Revenue#



Geographical Exposure by Source of Revenue#



^{*} Calculations are based on exit price with distributions reinvested, after ongoing fees and expenses but excluding individual tax, member fees and entry fees (if applicable). Fund Inception 11 December 2020. Returns denoted in AUD.

Benchmark is the MSCI World NTR Index (AUD).

Sectors are internally defined. Geographical exposure is calculated on a look through basis based on underlying revenue exposure of individual companies held within the portfolio. Exposures may not sum to

