

# Magellan High Conviction Trust

ARSN: 634 789 754 Ticker: MHH

#### **Fund Facts**

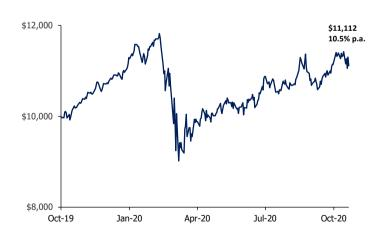
Portfolio Manager	Hamish Douglass and Chris Wheldon		
Structure	Listed Investment Trust		
Inception Date	11 October 2019		
Management Fee <sup>1</sup>	1.50% per annum		
Fund Size / NAV Price	AUD \$983.3 millio	n / \$1.6196 pe	r unit
Distribution Frequency	Six Monthly		
Performance Fee <sup>1</sup>	10.0% of the excess return of the units of the Trust above the Absolute Return performance hurdle (10% per annum). Additionally, the Performance Fees are subject to a high water mark.		
iNAV tickers	Bloomberg Thomson Reuters IRESS	MHH AU Equity MHH.AX MHH.ASX	MHHIV Index MHHAUiv.P MHHINAV.ETF

<sup>&</sup>lt;sup>1</sup>All fees are inclusive of the net effect of GST

#### **Fund Features**

- · ASX listed investment trust
- Actively managed global equities fund, invested in 8-12 of Magellan's best ideas
- Target Cash Distribution yield of 3% per annum paid semi-annually
- An attractive distribution reinvestment plan with a 5% discount to the NAV per Unit in respect of the Target Cash Distribution. The discount will be paid by the Magellan Group
- $\bullet$  Currency exposure to be managed by Magellan, currently 17% hedged to  $\mathsf{AUD}^\dagger$
- Minimum administration for investors; no paperwork needed to trade
- Units can be bought or sold on the ASX like any other listed security
- Settlement via CHESS

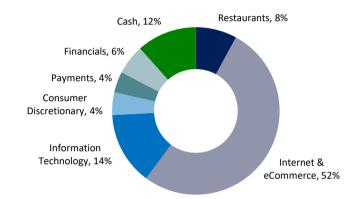
## Performance Chart growth of AUD \$10,000\*



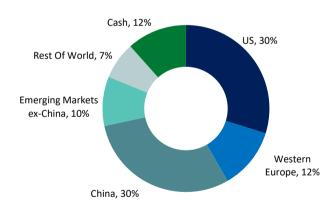
## **Top 5 Holdings**

- II		
In alphabetical order	Sector#	
Alibaba Group Holding Ltd	Internet & eCommerce	
Alphabet Inc	Internet & eCommerce	
Microsoft Corporation	Information Technology	
Starbucks Corporation	Restaurants	
Tencent Holdings Ltd	Internet & eCommerce	

# Sector Exposure by Source of Revenue#



#### Geographical Exposure by Source of Revenue#



## **Fund Performance\***

	Magellan High Conviction Trust (%)
1 Month	1.5
3 Months	5.2
6 Months	10.4
1 Year	9.0
Since Inception (% p.a.)	10.5

<sup>\*</sup> Sectors are internally defined. Geographical exposure is calculated on a look through basis based on underlying revenue exposure of individual companies held within the portfolio. Cash exposure includes profit/loss on currency hedging. Exposures may not add to 100% due to rounding.

† The Trust is currently exercising its ability to hedge some of the capital component of the foreign currency exposure of the Trust arising from investments in overseas markets back to Australian Dollars.

sed net asset value with distributions reinvested, after ongoing fees and expenses but excluding individual tax, member fees and entry fees (if applicable)

Important Information: Units in the fund(s) referred to herein are issued by Magellan Asset Management Limited ABN 31 120 593 946, AFS Licence No. 304 301 ('Magellan'). This material has been prepared for general information purposes only and must not be construed as investment advice or as an investment recommendation. This material does not take into account your investment objectives, financial situation particular needs. This material does not constitute an offer or inducement to engage in an investment activity nor does it form part of any offer documentation, offer or invitation to purchase, sell or subscribe for interests in any type of investment product or service. You should read and consider any relevant offer documentation applicable to any investment product or service and consider obtaining professional investment advice tailored to your specific circumstances before making any investment decision. A copy of the relevant PDS relating to a Magellan financial product or service may be obtained by calling +61 2 9235 4888 or by visiting www.magellangroup.com.au. Past performance is not necessarily indicative of future results and no person guarantees the future performance of any fund, the amount or timing of any return from it, that asset allocations will be met, that it will be able to implement its investment strategy or that its investment objectives will be achieved. No representation or warranty is made with respect to the accuracy or completeness of any of the information contained in this material. Magellan will not be responsible or liable for any losses arising from your use or reliance upon any part of the information contained in this material. Further information regarding any benchmark referred to herein can be found at www.magellangroup.com.au. Any trademarks, logos, and service marks contained herein may be the registered and unregistered trademarks of their respective owners. This material and the information contained within it may not be reproduced, or disclosed, in whole or in part