Magellan Sustainable Fund (Managed Fund)

ARSN: 645 516 187

APIR: MGE4669AU

Ticker: MSUF

Fund Features

- A high conviction (20-50 securities), high quality focus, low turnover portfolio.
- Designed for capital preservation in adverse markets, whilst delivering attractive absolute risk-adjusted returns through the economic cycle.
- Portfolio construction incorporates detailed macroeconomic analyses to capture opportunities whilst mitigating risks, alongside the application of both fixed and dynamic risk limits.
- Investors can buy or sell units on Cboe like any other listed security or apply and redeem directly with the Responsible Entity.

Fund Facts

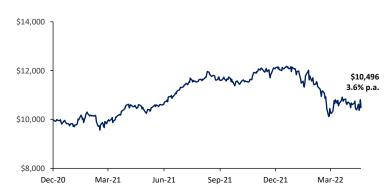
Portfolio Manager	Domenico Giuliano		
Structure	Global Equity Fund, A\$ Unhedged		
Inception Date	11 December 2020		
Management Fee ¹	1.35% per annum		
Buy/Sell Spread ^{1,2}	0.07%/0.07%		
Minimum Investment Size ²	AUD\$10,000		
Fund Size / NAV Price	AUD \$8.4 million / \$2.5295 per unit		
Distribution Frequency	Semi-annually		
Performance Fee ¹	10.0% of the excess return of the units of the Fund above the higher of the Index Relative Hurdle (MSCI World Net Total Return Index (AUD)) and the Absolute Return Hurdle (the yield of 10-year Australian Government Bonds). Additionally, the Performance Fees are subject to a high water mark.		
iNAV tickers Bloomberg (MSUF AU Equity) Refinitive (MSUF.CHA) IRESS (MSUF.CXA)	Solactive iNAVICE iNAVMSUFAIVMSUFAUIV IndexMSUFAUDINAV=SOLAMSUFAUIv.PMSUFAUDINAVMSUF-AUINAV.NGIF		
Carbon Intensity (CO ₂ t/US\$1m revenue)	Fund: 18 Index**: 143		

¹All fees are inclusive of the net effect of GST; ²Only applicable to investors who apply for units directly with the Responsible Entity.³ As at 31 March 2022. Carbon intensity data available on a guarterly basis. Certain information ©2021 MSCI ESG Research LLC. Reproduced by permission.

Fund Performance*

	Fund (%)	Index (%)+	Excess (%)
1 Month	-2.4	-3.1	0.7
3 Months	-12.0	-9.0	-3.0
1 Year	-1.1	4.9	-6.0
Since Inception (p.a.)	3.6	10.4	-6.8

Performance Chart growth of AUD \$10,000*



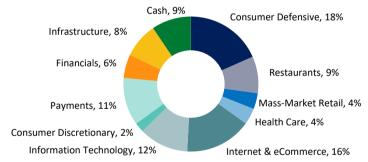
Environmental, Social, Governance and Low Carbon

- •Integrated proprietary ESG risk assessment process and low carbon framework
- •Companies with material exposures to businesses considered detrimental to society or environment are removed from the universe, including exposures to tobacco, alcohol, gambling, adult entertainment and weapons, amongst other exposures as determined from time to time by Magellan.
- •Companies are reviewed for the materiality of their exposures to environmental, social and governance issues, with assessments incorporated into our perspectives on business risks.
- •We overlay our proprietary Low Carbon framework to deliver a portfolio with much lower carbon risk exposure than world markets.

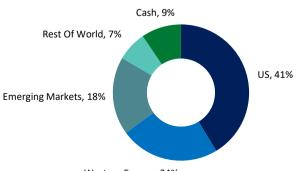
Top 10 Holdinas

In alphabetical order	Sector#
Alphabet Inc	Internet & eCommerce
MasterCard Inc	Payments
Meta Platforms Inc	Internet & eCommerce
Microsoft Corporation	Information Technology
Nestle SA	Consumer Defensive
Novartis AG	Health Care
Procter & Gamble	Consumer Defensive
Visa Inc	Payments
Walmart Inc	Mass-Market Retail
Yum! Brands Inc	Restaurants

Sector Exposure by Source of Revenue#



Geographical Exposure by Source of Revenue[#]



Western Europe, 24%

Calculations are based on exit price with distributions reinvested, after ongoing fees and expense excluding individual tax, member fees and entry fees (if applicable). Fund Inception 11 December 2020. Returns denoted in AUD. * Benchmark is the MSCI World NTR Index (AUD).

* Sectors are internally defined. Geographical exposure is calculated on a look through basis based on underlying revenue exposure of individual companies held within the portfolio. Exposures may not sum to 100% due to rounding.



Important Information: Units in the fund referred to herein are issued by Magellan Asset Management Limited ABN 31 120 593 946, AFS Licence No. 304 301 ('Magellan'). This material has been prepared for general information purposes only and must not be construed as investment advice or as an investment recommendation. This material does not take into account your investment objectives, financial situation or particular needs. This material does not constitute an offer or inducement to engage in an investment activity nor does it form part of any offer documentation, offer or invitation to purchase, sell or subscribe for interests in any type of investment product or service. You should obtain and consider the relevant Product Disclosure Statement ('PDS') and Target Market Determination ('TMD') and consider obtaining professional investment advice tailored to your specific circumstances before making a decision about whether to acquire, or to continue to hold, the relevant financial product. A copy of the relevant PDS and TMD relating to the relevant Magellan financial product may be obtained by calling +61 2 9235 4888 or by visiting www.magellangroup.com.au

Past performance is not necessarily indicative of future results and no person guarantees the future performance of the fund, the amount or timing of any return from it, that asset allocations will be met, that it will be able to implement its investment strategy or that its investment objectives will be achieved. No representation or warranty is made with respect to the accuracy or completeness of any of the information contained in this material. Magellan will not be responsible or liable for any losses arising from your use or reliance upon any part of the information contained in this material. Further information regarding any benchmark referred to herein can be found at www.magellangroup.com.au. Any third-party trademarks contained herein are used for information purposes only and are the property of their respective owners. Magellan claims no ownership in, nor any affiliation with, such trademarks. This material and the information contained within it may not be reproduced, or disclosed, in whole or in part, without the prior written consent of Magellan. MSUF44681